Rocker Switches



Bulgin's range of high quality rocker switches includes a huge choice of single and double contact options available in various sizes, colours, terminations, actuator types and ratings up to 16A, 250Vac, allowing for virtually any design configuration.

- Available types: Ultra-thin, Miniature, Twin unit, Miniature round and Standard
- Rating from 10A, 250V ac up to 20A, 277V ac
- Single & double contact variants available
- O Push-on, solder & PCB terminals
- O Illuminated and non-illuminated options
- High in-rush (ON-OFF types)
- Matching Indicators
- Splash resistant options
- Choice of bezel styles and sizes, panel cut-outs and actuators
- O Choice of switching circuits including 3 position



8800 Thinline Rocker Switches

10A 250Vac





Key Features

- O Ultra thin rocker switch
- Ratings up to 15A, 250Vac
- $\bigcirc \quad \text{Single and twin gang}$
- Panel cut out: Single 19.3 x 6.8 Twin 19.3 x 13.4

Approvals and specifications

10(6)A 250Vac T100 1E4 (10,000 Operations) 6(2)A 250Vac T100 5E4 (50,000 Operations) Inrush rating 10/50A 1E4 (10,000 Operations)

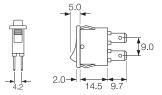
N. UL CSA 15A 250Vac (Twin unit is 10A 250Vac) UL CSA 125Vac 1/2hp UL 100°C, file E45221, CSA file LR10990

3mm contact gap.

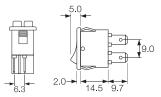
Terminal	Function	Rocker	Body	Body Colour	Rocker Colour
H	Switches are ON when pressed over terminal 1		A. Single contact Panel Cut Bezel	B Black	B Black
9.7	8800		174 175 21.0 21.0	R Red	R Red
Т	ON - OFF Single contact		*Optional profile for orientation	W	W
2.6 8.8	Switches are ON when pressed over terminal 1 or 3		B. Single contact - Twin Panel Cut 9.9 17.4 17.5 13.4/ 13.5	White	White
X	8800		*Optional profile for orientation		
4.0 7.5	ON - OFF Twin contact		Panel thickness Dim X 0.75-1.2 19.1/19.2 1.25-1.99 19.3/19.4 2.00-3.00 19.7/19.8 Cut-outs must be punched in the		
			direction of insertion		



8800VA (H terminals shown)



8800V/8800VA (H terminals shown)



Legend	Legend Colour	Options
Blank	— Blank	Finish Matt finish only. Colour Call sales for custom colours. A full range is available for large orders.
132	B Black	Legend printing Select from the examples or call sales for custom legends.
	W White	



₹ X8800VA



ਚ X8800VA ਜ T8800VA - - -



ਚ X8800VA ਜ T8800VA - - -



□ H8800V/H8800VA □ T8800V/T8800VA



चH8800V/H8800VA चT8800V/T8800VA

8500 Rocker Switches - Miniature

10A 250Vac Single & Double Contact





Key Features

- O Miniature rocker switch
- Ratings up to 15A, 250Vac
- O Single & double contact in same body size
- O Illuminated & non-illuminated
- Matching indicators
- Industry standard panel cut-out

- O Rotary and push button actuator options
- O Panel cut out: 19.3 x 12.9

Approvals and specifications

- (4)A 250Vac T125 IE4 (non lit types) 6(4)A 250Vac T125 5E4 (50,000 Operations) 10(6)A 250Vac T100 (lit types)
- **N.** UL CSA 15A Non Ind 250Vac, 14A Ind 250Vac, 10A 277Vac UL CSA 250Vac 1/2hp, 125Vac 1/4hp UL 105°C, (non lit) file E45221, CSA file LR10990

3mm contact gap.

Terminal	Function	Rocker	Body	Body Colour	Rocker Colour
4.8 x 0.8	10 20 20 30 40 ON OFF Switches are ON when pressed over terminal 1	Slotted for custom caps	B Standard body with terminal barrier Panel cut out Bezel 21.0	B Black	Un-Lit B Black R Red
K	8500 ON - OFF Single cortact (Jose terminals 1a & 2a)	R Semi-rotary (not lit)	12.9	R Red	W White
2.6 \(\begin{array}{c} \ \ \ \ \ \ \ \ \ \ \ \ \ \ \ \ \ \ \	8503	Paddle lever (not lit)	BC Body without terminal barrier Panel cut out Bezel 21.0	W White	A Amber G Green
L 3.2	ON (lit) - OFF Single contact	Curved (not lit)	Dimensions for snap-in fixing Panel thickness Dim X 0.75-1.25 19.1/19.2 1.25-2.00 19.3/19.4		C Clear R Red
2.16 2.8 x 0.8 Right angle version of K terminal available on 8500 only	8550 ON - OFF Double contact	Curved (iit)	2.00-3.00 19.7/19.8 Cut-outs must be punched in the		
1.5 1.5 1.5 1.5 1.5 1.5 1.5 1.5 1.5 1.5	8553	X Two colour (not lit)	direction of insertion		
4.8×0.8	ON (lit) - OFF Double contact 8580 Available with H terminals only	A Softline lens			
R1.0	Indicator PA & UL/CSA E83363	P Push button operation (8500 only) See drawing opposite			



"B" body with barrier for H, T and K terminals



"BC" body w/o barrier primarily for L or R terminals (can be used for all terminals)





'PO' Actuator and body - push button function (8500 only)







Insert Co	lour La	mp Voltage	Legend	Legend Colour	Options
X Rocker Onl	у	Blank	Blank	Blank	Finish Matt finish only. Colour Call sales for custom colours. A full range is available for
Red		2 125V Neon	076	B Black	large orders. Legend printing Select from the examples or call sales for custom legends. Lamp voltage
W White		3 250V Neon		W White	Call sales for details of available voltages. Protective cover L167 Snaps on to bodies with V or X style rockers and A lens. This reduces panel thickness by 0.8mm.
Leave blank for Rocker type		7 12V Filament			
		8 24V Filament			



■ H8500VB - - -■ T8500VB - - -



т H8550VB - - -т T8550VB - - -



ਰ H8550HB - - -□ T8550HB - - -



□ H8550XB - - -□ T8550XB - - -



A splash proofing option



H8550RB Semi-rotary ਗੁH8500PO - - -Pushbutton option





TH8580AB - - -

8600 Rocker Switches - Miniature

10A 250Vac Single & Double Contact





Key Features

- O Miniature rocker switch
- Ratings up to 16A, 250Vac
- O Single & double Contact
- ON/OFF, C/O, biased and centre off switching
- O Push on, solder and PCB
- Illuminated and non illuminated
- Matching indicators
- Panel cut out single: 19.3 x 12.9 double: 19.3 x 21.9

Approvals and specifications

10(4)A 250Vac T90 (unless noted below)

91. UL CSA See ratings below UL 65°C, file E45221, CSA file LR10990

3mm contact gap except where marked μ.

Terminal	Function	∰15 ₹1 Ø	Rocker	Body	Body Colour
H	Approvals & ratings vary with function 1 2 3	ON OFF Switches are ON when pressed over terminal 3	V Curved	B Single Contact Panel cut out Bezel	B Black
4.8 × 0.8	8600 10(4)A 16A 250V, 10A 277V 1/2HP 277V,1/4HP 125V ON- OFF	8650 10(4)A 10A 277V 1/2HP 277V,1/4HP 125V ON- OFF	V Curved (iii)	12.9 21.0 21.0 Single Contact dimensions for snap-in fixing	R Red
T	8601 6(1)A 16A 250V, 6A 277V ON - OFF (momentary ON)	8651 6(1)A 6A 277V ON - OFF (momentary ON)	Flat Indicator only (Single contact)	Panel thickness Dim X 0.75-1.25 19.1/19.2 1.25-1.99 19.3/19.4 2.00-3.00 19.7/19.8 B (Double Contact) with terminal barrier	W White
02.2 6.4 3.5 x 0.8 Solder	8602 10A 6A 277V ON - OFF (momentary OFF)	8652 10(4)A 6A 277V ON-OFF (momentary OFF)		BC (Double Contact) w/o terminal barrier Panel cut out Bezel	
X 3.7 ★ ↓ ↓ 5.3	N/A ON-OFF	8653 10(4)A 6A 277V ON - OFF Lit		Double Contact dimensions for snap-in fixing Panel thickness Dim X 0.75-1.24 19.1/19.2 1.25-1.99 19.3/19.4 2.00-3.00 19.7/19.8	
PCB 0.8Sq	8610 6(1)A 10A 277V 1/2HP 277V,1/4HP 125V ON - ON	8660 ::::: 6(1)A 10A 277V 1/2HP 277V,1/4HP 125V ON - ON		Cut-outs must be punched in the direction of insertion	
Double Contact switches with "X" terminals are supplied without terminal barriers	8611 6A 277V ON - ON (momentary 1 side) * 8611 and 8661 not covered by 1	8661 6A 277V ON - ON (momentary 1 side)			
	8620 μ ···				
	8630	N/A			









Rocker Colour	Lamp Voltage	Legend	Legend Colour	Options
Un-Lit B Black	Blank	Blank	Blank	Finish Matt finish only. Colour
R Red W White	2 125V Neon	076	B Black	Call sales for custom colours. A full range is available for large orders. Legend printing Select from the examples or call sales for custom legend. Lamp voltage Call sales for details of available voltages.
Lit A Amber	3 250V Neon		W White	Blanking plate A8634FB Dummy unit to fill unused panel holes. Single contact size only. Protective covers L167 for SP L180 for DP Snap on to bodies with V rocker or F
G Green C Clear	7 12V Filament			lens. This reduces panel thickness by 2.2mm.
R Red	8 24V Filament			Single Contact options Most switches shown can have single contact switching in double contact bodies.







⊞ H8600VB - - -∀ T8600VB - - -







⊞ H8660VB - - -₩ T8660VB - - -



ਜ਼ੂ H8653VB - - -ਓ T8653VB - - -

8620 & 8670 Rocker Switches

3 Positions - 10A 250Vac











Key Features

 3 position miniature rocker switch O Panel cut out:

single: 19.3 x 12.9

double: 19.3 x 21.9

- Ratings up to 15A, 250Vac
- O Single & double Contact
- O Centre off switching
- Push on, solder and PCB terminals
- Matching indicators

Approvals and specifications

**M UL CSA 15A 277Vac (Single Contact)
UL CSA 250Vac 1/2hp (Single Contact)
UL CSA 125Vac 1/4hp (Single Contact)
UL CSA 10A 277Vac (Double Contact)
UL CSA 277Vac 1/2hp (Single & Double Contact)
UL 90°C, file E45221, CSA file LR10990

μ contact gap.

Terminal	Function	Rocker	Body	Body Colour	Rocker Colour
H 4.8 × 0.8	8620 ON - OFF - ON Single Contact	Curved	Panel thickness 0.75-1.24 19.1/19.2 19.3/19.4 2.00-3.00 19.7/19.8	B Black R Red	Lit (DP) A Amber C Clear G Green
©2.15 0 06.4 Solder	1a 2a 3a 	Slotted for actuator (8620 only)	B Single Contact - Twin		R Red
X 4.0 \$\frac{1}{4}\tag{8.0}	8670 ON - OFF - ON Double Contact		Panel thickness Dim X 0.75-1.24 19.1/19.2 1.25-1.99 19.3/19.4 2.00-3.00 19.7/19.8		Lit (DP) B Black
PCB 0.8sq Double Contact switches with X ter- minals are supplied without terminal barriers			Cut-outs must be punched in the direction of insertion		R Red W White







Terminals shown are "H" 4.8 push on type

Double Contact

Terminal spacing 10.2 between Contact centres

Double Contact



Terminal spacing 10.2 between Contact centres

Lamp Voltage	Legend	Legend Colour	Options
Blank	Blank	Blank	Finish Matt finish only. Colour Call sales for custom colours. A full range is available for large orders.
2 125V Neon	076	B Black	Legend printing Select from the examples or call sales for custom legend. Lamp voltage
3 250V Neon		W White	Call sales for details of available voltages. Blanking plate A8634FB Dummy unit to fill unused panel holes. Single Contact size only. Protective covers L167 for SP L180 for DP Snap on to bodies with V rocker or F lens. This reduces panel thickness
7 12V Filament			by 2.2mm.
8 24V Filament			Single Contact options Most switches shown can have single Contact switching in double Contact bodies.
	Blank 2 125V Neon 3 250V Neon 7 12V Filament	Blank 2 125V Neon 3 250V Neon 7 12V Filament	Blank Blank Blank Blank Blank Blank Blank Blank Blank W White T 12V Filament

1250 Rocker Switches

10A 250Vac











Key Features

- Standard rocker switch
- O Double Contact in single Contact body
- O Snap in or sub panel mount
- Integral terminal barrier
- O Push on or PCB terminals
- Panel cut out: 27.2 x 12.4 (snap in) 26.3 x 12.4 (sub panel mount)

Terminal	Function	Rocker	Body	Body Colour	Rocker Colour	
C 9.0	2a — 2 ta — 1 On when pressed over terminal 1	A Curved Shown in N body	Panel cut-out Bezel Sub-panel Facia 13.0 23.8 20.0 23.8 20.0 13.0 1	B Black	B Black	
6.3 × 0.8	2a 2 1a 1 ON - OFF Double Contact Contacts are 9.0mm between centres.		Panel thickness Dim X 0.75-1.24 26.1/26.2 1.25-1.99 26.3/26.4 2.00-3.00 26.7/26.8	W White	W White	
X 5.2 \ \ \ \ \ \ \ \ \ \ \ \ \ \ \ \ \ \ \	(a 1) On when pressed over terminal 1	Shown in P body	Panel cut out Bezel 27.2/ 27.3/ 29.5 12.4/ 12.5		G Grey	
PCB 0.8sq (N body only)	1250SP		Panel thickness 0.75-3.00			
	1a • 1 ON - OFF Single Contact		Cut-outs must be punched in the direction of insertion			



Approvals and specifications

10(6)A 250Vac T100 6A 400Vac T100 1A 30Vdc

91/9

UL CSA 10A 250Vac UL CSA 16A 250Vac Resistive UL CSA 125Vac 1/2hp UL CSA 1A 30Vdc UL 100°C, file E45221, CSA file LR10990

3mm contact gap

Dimensions

1250AN 1250AN 1250AP (C terminals shown) (X terminals shown) (C terminals shown) (C terminals shown)

Terminals shown are "H*4.8 push on type are "H*4

Legend	Legend Colour	Options
— Blank	Blank	Finish Matt finish only. Colour Call sales for custom colours. A full range is available for large orders.
085	B Black	Legend printing Select from the examples or call sales for custom legend.
	W White	

6000 SP Splash Resistant Rocker Switches





Key Features

- Ratings up to 20A, 277Vac
- O Positive switch action
- Distinctive styling
- Illuminated & nonilluminated
- Single Contact
- Panel cut out: 30.1 x 11.1mm

Approvals and specifications

3 European 16(4)A 250Vac T125, 10A 400Vac T125

UL = 20A 277Vac, 1 1/2HP 250Vac 1HP 125Vac CSA = 20A 277Vac, 1HP 125Vac, 1/2HP 125Vac

3mm contact gap with Positive Break switching. Call factory for IP details.

Vary with Function

Approvals & ratings vary with function ON OFF Switches - ON when pressed over terminals 3.



Terminal	Function	Rocker	Body	Body Colour	Rocker Colour	Lamp Voltage
C	6000 • • • • • • • • • • • • • • • • • •	Softline Matt	Panel cut-out ** Bezel P2.0 R2.0 R30.0 R31.5 R	B Black	Lit (DP) A Amber	Blank
6.3 x 0.8	ON - OFF (momentary ON)		Cut-outs must be punched in the direction of insertion	W White	C Clear	2 125V Neon
H	6002 ON - OFF (momentary OFF)	Softline Matt			G Green	3 250V Neon
9.7 4.8 × 0.8	6003 • • • • • • • • • • • • • • • • • • •	P Lit window Matt			R Red	5 12Vdc LED (P Rocker)
S	6008 ON - OFF Lit (Unswitched neutral)				Lit (DP)	6 24Vdc LED (P Rocker)
Screw & Clamp N/A for assemblies with 3 terminals	6009 ON - OFF (momentary ON) Lit (Unswitched neutral)				R Red	7 12V Filament
	6010 ON - ON				W White	8 24Vdc Filament
	6011 ON - ON (momentary 1 side)					



Integral Splash Resistance



Current carrying parts are protected from moisture.
Droplets which may enter the switch are channelled out through ports in the switch body.
For IP65 see options below

Dimensions



Panel thickness L 0.75 to 2.5mm

** For cut-out details on momentary switches call sales

Legend	Legend Colour	Options
 Blank	Blank	G74 Protective Cover
1223	B Black	Finish Matt is standard. Colour Call sales for custom colours. A full range is available for large orders.
	W White	Legend printing Select from the examples or call sales for custom legends. Lamp voltage Call sales for details. Protective cover A snap on cover is available (add G after body code), this reduces
		panel thickness by 2mm.
		Panel sealing washer W46 is available, this reduces panel thickness by 1.2mm. Covers are not suitable for momentary types. For all options call the factory







चC6000AL - - -



T C6010AL - - -



□ C6003AL - - -



TC6003PL - - -



TC6030AL - - -

6050 DP Splash Resistant Switches & Twin Switches - 16A 250Vac





Key Features

- Ratings up to 20A, 277V ac
- O Positive switch action
- O Distinctive styling
- O Illuminated & non-illuminated
- O Double Contact
- O DC LED Illumination Avaliable
- O Panel cut out: 30.1 x 22.2mm

Approvals and specifications

- & European 16(4)A 250Vac T125, 10A 400Vac
- **N**® UL CSA (except 6054 & 6055 Swtiches) 20A 277Vac, 250Vac 11/2hp, 125Vac 1hp

UL 100°C, file E45221, CSA file LR10990

3mm contact gap with Positive Break switching.

Terminal	Function	Rocker	Body	Body Colour
C 9.7	6050 6060 ON-OFF ON-ON 6051 6061	Softline Matt	Double Contact Panel cut-out ** Bezel	Lit (DP) A Amber
6.3 x 0.8	ON - OFF ON - ON (momentary 1 side) 6052 6062	A	30.0/ 31.5	C Clear
H	ON - OFF (momentary OFF) 2 Circuit ON - ON (In house tests only) 6053 6066	Softline Matt	Twin units Contact sales for information on splash resistance and IP ratings 22.1/22.2 P2.0 55.0 30.0/ 30.1 31.5	G Green
9.7 4.8 × 0.8	ON - OFF Lit ON - ON (Single Contact) 6054 ON - OFF 6067	P	30.1	R Red
S	(momentary ON) Lit ON - ON Lit ON - ON ON - OFF (Single Contact)	Lit window Matt		Un-Lit (DP)
9.7 Screw & Clamp	(momentary ON) Lit ON - ON 1 Contact ON - OFF Lit 1 Contact ON - OFF (Single Contact) Isolated light	Lit window		Black
N/A for assemblies with 3 terminals	ON - OFF 1 Contact ON - OFF 1 Contact ON - OFF 1 Contact ON - OFF 1 Contact			Red
	ON - OFF (momentary ON) Lit ON - OFF (Single Contact) Lit 6059 ON - OFF (nomentary ON) Lit ON - OFF (contact) Lit ON - OFF (contact) Lit			White
	ON - ON 1 Contact Lit ON - OFF (Single Contact) (momentary ON) Isolated light ON - ON 1 Contact Lit Circuits are Double Contact unless described otherwise			



Integral Splash Resistance



Current carrying parts are protected from moisture. Droplets which may enter the switch are channelled out through ports in the switch body.

For IP65 see options below

Dimensions



Panel thickness L 0.75 to 2.5mm

** For cut-out details on momentary switches call sales

Terminal spacing - Contacts 10.5 between centres

Vary with Function

Approvals & ratings vary with function ON OFF Switches - ON when pressed over terminals 3 & 6.



Rocker Colour	Lamp Voltage	Legend	Legend Colour	Options
B Black	 Blank	Blank	Blank	G74 Protective Cover
Red	2 125V Neon	1223	B Black	Matt is standard. Colour Call sales for custom colours. A full range is available for large orders. Legend printing Select from the examples or call sales for custom legends.
White	3 250V Neon		W White	Protective cover The 6050 series is a water through design. For a higher level of sealing, a snap on cover is available (add G after body code). This reduces panel thickness by 1mm.
	12Vdc LED (P Rocker)			
	6 24Vdc LED (P Rocker)			Panel sealing washer W42 is available. This reduces panel thickness by 1.00mm. Covers are not suitable for momentary types.
	7 12V Filament			IP Ratings Call the sales for details. Terminal Link P1067 connects the Contacts of a double Contact switch or twin unit. # Mounting orientation may affect IP
	8 24Vdc Filament			rating.

Examples



□ C6050AL - - -



TC6053AL - - -









च C6053PL - - -

□ C6000A/C6000AL □ C6003P/C6003PL □ C6003P/C6030AL

1500 Standard & 1300 High Inrush Switches 150A to EN61058-1 and 16A 250Vac





Key Features

- Standard rocker switch
- Non-illuminated
- 150A inrush
- O Choice of switching circuits including 3
- O Choice of bezel styles
- O Choice of panel cut outs

- Matching indicator
- O Single Contact
- O Splash resistant option
- O DC LED Illumination Avaliable for "P" Rocker
- O Panel cut out 'A' style: 27.3 x 12.3mm

Approvals and specifications

1500 Series 16(4)A 250Vac T125

N. UL CSA 16A Non Ind 250Vac, (2 posn) 250Vac 1hp, 125Vac 1/2hp, (3 posn) 250Vac 1/2hp, 125Vac 1/4hp 1330 36Vdc 14A 1350 72 Vdc 7A 1500 & 1510 14 Vdc 10A UL 85°C, file E45221, CSA file LR10990

In house test:

10A 24Vdc-Indicative rating only

1300 series 16(6)A 250Vac T125 5E4 (50,000 Ops.) 150A Inrush to EN61058-1

			150A Inrush to EN610	J36-1	
Terminal	Function	Rocker	Body	Finish	Body Colour
C	Standard 1500 ON - OFF	Softline Matt	Panel cut-out Bezel Cut-outs must be punched in the direction of insertion	M Matt	B Black
9.1 6.3 x 0.8	1501 HP rating N/A ON - OFF (momentary ON)	W S N	A		
н	1502 HP rating N/A ON - OFF (momentary OFF)	Splash resistant (with Arcshield) Matt	Gloss or Matt	G Gloss	Red
9.1	1510 μ HP rating N/A ON - ON	Slotted (for custom Adaptors) not momentary	B 30.0 R3.5 33.4	Applies to both Rocker & Body	W
4.8 × 0.8*	1511 μ HP rating N/A ON - ON (momentary 1 side)		∏T _{ann} Rio ∏T		White
2.0 9.1	1520 μ 125V & 250V 1/2 HP H terminal rated T100 only ON - OFF - ON	Curved Matt or gloss	11.0/11.1 Matt only		
Pi ■1.2 2.8 × 0.8*	1521 μ HP rating N/A H terminal rated T100 only ON - OFF - ON (momentary 1 side)	Splash resistant (with Arcshield) Matt	28.2 28.3		
T	1522 µ HP rating N/A H terminal rated T100 only ON - OFF - ON (momentary 2 sides)	Two colour Matt	11.5/11.6 Fl14.0		
Ø2.1 ★ Solder	0430 (Indicator) HP rating N/A H terminal rated T100 only	ON - OFF only (not momentary)	R 28.5 28.6 31.5		
U 1.1.2.1.2.3.5	1484 In-house tested to 10(3)A 250Vac 3 position selective	Flat lens Gloss (0430 only)	14.0/14.1 ► 17.0 ► Matt only		
Right angle "T" solder terminal	1487 In-house tested to 10(3)A 250Vac	Softline lens Matt (0430 only) as F but with	T 28.2 R1.6 30.2		
X /////////	3 position selective High Inrush 1300 ON - OFF	raised profile	Matt only		
Ø2.1 PCB 0.8Sq* *N/A for 1300 series					



UL CSA 20A 250Vac 1hp, 125Vac 1/2hp UL 85°C, file E45221, CSA file LR10990

In house test:

20A 24Vdc-Indicative rating only

The 1500 & 1300 switch range are capable of reaching in excess of 300K cycles

BioCote antimicrobial additive. Independently verified to ISO22196:2007.

C1500AR - - -

C1500AL - - -

₩ T1500AL - - -

3mm contact gap except if marked μ .

Dimensions



Panel thickness

* For cut-out details on momentary switches call sales

Splash Resistance

1500 W and B splash resistant options

Feather edge seals and a close fitting collar protect current carrying parts from moisture.

B option has Hytrel collar/seals for enhanced protection.



1300 High inrush, positive break switching
The 1300 series mechanism ensures contact welds formed at switch-on are positively separated by the plunger tube acting directly on the step in the moving contact.

Rocker Colour	Lamp Voltage	Insert Colour	Legend	Legend Colour	Options
Un-Lit	Blank	Blank	Blank		Finish Matt is standard. Colour Call sales for custom colours.
Black R Red	2 125V Neon	R Red	602A	B Black	A full range is available for large orders. Legend printing Select from the examples or call sales for custom legends. Lamp voltage Call sales for details.
W White	3 250V Neon 7 12V Filament	W White		W White	Blanking plates A0434 Dummy units to fill unused panholes. Protective cover Snaps on to A, L, Q or T bodie: (add G after body code in cat no.), this reduces panel thickness by 1mm.
Lit	8 24Vdc Filament				
A Amber					Panel sealing washer W46 is available for the same body sizt this reduces panel thickness by further 0.8mm. Covers are not suitable for momentary types.
G Green					For all options call sales.
R Red	Examples				

☐ C1500XL - - -

ত্ব T1500XL - - -

☐ C1510AL - - -

📅 T1510AL - - -

☐ C1520AL - - -

₩T1520AL - - -

C0430AL - - -

____ T0430AL - - -

5500 Lit Rocker Series

10A 250Vac





Key Features

- O Standard rocker switch
- Illuminated
- Choice of switching circuits
- Choice of bezel styles
- Choice of panel cut outs
- Matching indicator

- Single Contact
- O Splash resistant option
- O Panel cut out 'A' style:

Approvals and specifications

- 16(4)A 250Vac T85/55 10(3)A 250Vac T100/55, (12A 250Vac T125/55 for P rocker only)
- **%1.8** UL CSA 15A 250Vac, CSA 16A Non Ind 250Vac UL CSA 250Vac 1hp, 125Vac 1/2hp UL 85°C, file E45221, CSA file LR10990

μ contact gap.

For Twin units repeat the order details for both the left and right sides.

Terminal	Function	Rocker	Body	Body Colour	Rocker Colour
6.3 x 0.8	Approvals & ratings vary with function ON OFF Switches - ON when pressed over terminal 3	Softline (Matt only)	A Panel Cut - outs Bezel 27.2 27.3 12.2/12.3 ■ 14.0 ■	B Black	Un-Lit B Black
H	5500 μ ON - OFF Single Contact	P	B R3.5 33.0 R3.5 33	White	R Red
9.1 4.8 x 0.8	5503 µ ON - OFF Lit Switched neutral	Lit window (Matt only)	R1.0 R1.0 31.9		W White Lit
T (21) (22.1) √7.0	5508 µ ON - OFF		Q R1.6 R1.6 30.2		A Amber
Solder	Unswitched neutral		11.5/11.6 ►114.0 ►		C Clear
			28.5 28.6 14.0/14.1		G Green
			T 28.2 28.3 30.2 11.5/11.6		R Red



Panel thickness
A,Q 0.75 to
L,B,T 0.75 to
R 0.75 to 0.75 to 3.3mm 0.75 to 2.5mm 0.75 to 3.0mm



Terminal spacing -Contacts 10.8 between centres (twin units)

Twin units

Two single switches or a switch and an indicator light can be assembled side by side in one double Contact body.

For 5500 range panel cut-out details (L, B and T) call sales.



For twin units the first set of order format details refer to the left hand unit, when looking at the front of the assembly. (This has terminal numbers 1, 2 & 3)

Lamp Voltage	Legend	Legend Colour	Options
Blank	 Blank	 Blank	Finish Matt is standard. Colour
2 125V Neon	602A	B Black	Call factory for custom colours. A full range is available for large orders. Legend printing Select from the examples or call factory for custom legends. Lamp voltage
3 250V Neon		w	Call factory for details. Blanking plate A0434 (SP) A0494 (DP) Dummy units to fill unused panel holes. Protective cover Snaps on to A, L, Q or T bodies (add G after
5 12Vdc LED (P Rocker) IF = 20-30mA		White	body in cat no.), this reduces panel thickness by 1.00mm.
6 24Vdc LED (P Rocker) IF = 20-30mA			
7 12V Filament			Panel sealing washers W46 (Single Contact) and W42 (Double Contact) are available for these body types, this reduces panel thickness by 2mm.
8 24Vdc Filament			For all options call the factory.







☑ C5500AL - - -



☐ C5503PL - - -



☐ C5503A/C5430AL



□C5503A/C5503AL



☐C5503P/C5503PL

1500 Twin Units Switches and Indicators

16A 250Vac





Key Features

- O Twin unit rocker switch
- Choice of switching circuits including 3 position
- Push-on, solder and PCB terminals
- O Choice of bezel styles
- O Choice of panel cut outs
- Matching indicator
- Single Contact switches

Approvals and Specifications

O Splash resistant option

O Panel cut out 'A' style:

27.2 x 22.3mm

No UL CSA 16A 250Vac UL CSA (2 posn) 250Vac 1hp, 125Vac 1/2hp, (3 posn) 250 Vac 1/2hp, 125Vac 1/4hp UL 85°C, file E45221, CSA file LR10990

For versions with High Inrush or for 50,000 operations,

3mm contact gap except where marked µ.

Terminal	Function	Rocker	Body	Finish	Body Colour	Rocker Colour
G3x0.8	Approvals & ratings vary with function ON OFF Switches - ON when pressed over terminal 1 or 4	Softline (Matt only)	Panel Cut - outs Bezel A	M Matt	B Black	Un-Lit B Black
9.1	1500 ON - OFF	B Softline (Matt only)	B 30.0 R3.5 33.4 22.1/22.2 Matt only	Gloss Applies to both Rocker & Body	W White	R Red
02.1 Solder	1510 μ ON - ON 1520 μ	Softline (Matt only)	L 30.0 R170 32.0 32.0 22.1/22.2 Matt only			W White Lit
2.0 19.1	ON - OFF - ON 0430 Indicator	Softline (Matt only) A Softline (Matt only)	Q 28.2 28.3 81.6 30.2 22.3/22.4 Gloss or matt 25.0			A Amber
X 4.0 1 9.1		Solution (wattrony)	R 28.4 28.5 33.2 4 Matt only			Clear G Green
			T 28.2 28.3 30.2 22.3/22.4 Matt only			R Red



Panel thickness

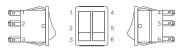
A,Q L,B,T R 0.75 to 3.3mm 0.75 to 2.5mm 0.75 to 3.0mm



Call sales for terminal spacing details

Twin units

Two single switches or a switch and an indicator light can be assembled side by side in one double Contact body.



For twin units the first set of order format details refer to the left hand unit, when looking at the front of the assembly. (This has terminal numbers 1, 2 & 3)

Splash Resistant



Feather edge seals and a close fitting collar protect current carrying parts from moisture.

B option has Hytrel collar/ seals for enhanced protection.

Insert Colour	Lamp Voltage	Legend	Legend Colour	Options
— Blank	— Blank	— Blank	— Blank	Finish Matt is standard. Colour Call factory for custom colours. A full range is available for large orders.
R Red	2 125V Neon	602A	B Black	Legend printing Select from the examples or call factory for custom legends. Lamp voltage
W White	3 250V Neon		W White	Call factory for details.
	5 12Vdc LED (P Rocker)			
	6 24Vdc LED (P Rocker)			
	7 12V Filament			
	8 24Vdc Filament			







☐ C1500A/C0430AL



☐ C1500X/C1500XL



☐ C1520A/C1510AL



□C1500A/C1520AL



□C0430A/C0430AL

1550 Standard and 1350 High Inrush 150A to EN61058-1 and 16A 250Vac





Key Features

- Standard rocker switch
- 1350/53 high inrush
- O Choice of switching circuits including 3 position
- Push-on, solder and PCB terminals
- O Choice of bezel styles
- O Choice of panel cut outs

- Matching indicator
- O Double Contact
- O Splash resistant option
- O Panel cut out 'A' style: 27.2 x 22.3mm

Approvals and specifications

- 1550 Series 16(4)A 250Vac T125
- No UL CSA 16A 250Vac, (2 posn) 250Vac 1hp, 125Vac 1/2hp, 1350 72 Vdc 7A (3 posn) 250 Vac 1/2hp, 125Vac 1/4hp. UL 85°C, file E45221, CSA file LR10990.

In house test:

10A 24Vdc—Indicative rating only. NB Types fitted with Neon will not illuminate for low DC voltage applications.

1350 series 16(4)A 250Vac T85 1E4 (10,000 Ops.) 1330 series 16(6)A 250Vac T125 5E4 (50,000 Ops.) 150A Inrush to EN61058-1.

Terminal		Func	etion		Rocker	Body
C	Standard 1550	ON - OFF	0480 x terminal N/A	•—•	Softline Matt	Panel cut-out Bezel Cut-outs must be punched in the direction of insertion
9.1 6.3 x 0.8	1551 HP rating N/A	ON - OFF (momentary ON)	High Inrush 1350 Not W, X or B rocker	ON - OFF	B Splash resistant Softline	A 27.3 27.3 30.2 25.0 30.2
H	1552 HP rating N/A	ON - OFF (momentary OFF)	1353 Not W, X or B rocker	ON - OFF Lit	Curved Matt or Gloss Gloss only	B 30.0 R3.5 33.4
↓ 4.8 × 0.8*	1553 Not W, X or B rocker	ON - OFF			Lit (not momentary) W Splash resistant Curved	22.1/22.2 Matt only
K 2.0	1560 μ	ON - ON			P Lit window Matt	30.0 R1.0 32.0 32.0 Matt only
► 1.2 2.8 × 0.8*	1561 µ HP rating N/A	ON - ON (Momentary 1 Side)			Lit (not momentary)	Q R1.6 30.2
T Ø2.1 7.0	1562 µ In house tests only	2 Circuit on - on			(ON OFF only - not momentary)	22.3/22.4 Gloss or matt 25.0
Solder	1570 µ 125V & 250V 1/2 HP H terminal rated T100 only H terminal rated T100 only	ON - OFF - ON			R Round	R 28.4 [28.4 [28.5]] 33.2
Ø2.1 Right angle "T" solder terminal	1571 µ HP rating N/A H terminal rated T100 only	ON - OFF - ON (momentary 1 side)			Flat Lens Gloss (0480)	R1.6 R1.6 30.2
X 3.2	1572 µ HP rating N/A H terminal rated T100 only	ON - OFF - ON (momentary 2 sides)			Softline lens Matt (0480 only) as F but with raised profile	22.3/22.4 Matt only
Ø2.1 3.2 Ø2.1 ↑ ↑						



Approvals and specifications (continued)

91.6 UL CSA 20A 250Vac 1hp, 125Vac 1/2hp. UL 72Vdc 7A, 36Vdc 14A. UL 85°C, file E45221, CSA file LR10990.

In house test: 20A 24Vdc—Indicative rating only

Optional snap-in

M441 barrier

C1553AA with M616

guard Cut-out 22.0/22.1 x 29.4/29.5

Guard accepts "A"

body only

3mm contact gap except if marked μ .

Splash Resistance



1300 High inrush, positive break switching The 1300 series mechanism ensures contact welds formed at switch-on are positively separated by the plunger tube acting directly on the step in the moving contact.

Dimensions



Panel thickness A,Q 0.75 to 3.3mm L,B,T 0.75 to 2.5mm R 0.75 to 3.0mm

* For cut-out details on momentary switches call sales

Finish	Body Colour	Rocker Colour	Insert Colour	Lamp Voltage	Legend	Legend Colour	Options
M Matt	B Black	Un-Lit B Black R Red	Blank	Blank 2 125V Neon	— Blank	— Blank	Finish Matt is standard. Colour Call sales for custom colours. A full range is available for large orders.
G Gloss	W White	W White Lit	Red W	3 250V Neon	602A	B Black	Legend printing Select from the examples or call sales for custom legends.
Applies to both Rocker & Body		A Amber	White	5 12Vdc LED (P Rocker)		W White	Lamp voltage Call sales for details. Blanking plates A0494 Dummy units to fill unused panel holes.
		Green C Clear		6 24Vdc LED (P Rocker)			Protective cover Snaps on to A, L, Q or T bodies (add G after body in cat no). This reduces panel thickness by 1mm.
		R Red		7 12V Filament			
Examples				24Vdc Filament			
☐ C1350AL	- UC1550XL	- UC1553PL	☐ C1553RA				Panel sealing washer W42 is available for the above body sizes. This reduces panel thickness by a further 1.00mm. Covers are not suitable for
= 01000AL = =	2 0 1000/12	2 0 10001 2	Shown with M614 bezel cover				momentary types. For all options call sales.

☐ C0480AL - - -

☐ C0480RA ---

Shown with

M614 bezel

cover

1550 Standard & 1350 High Inrush Switches 150A to EN61058-1 and 16A 250Vac250Vac





Key Features

- O Standard rocker switch
- Choice of switching circuits including 3 position
- O Push-on, solder and PCB terminals
- Choice of bezel styles
- Choice of panel cut outs

- Matching indicator
- O Double Contact
- Option with guard &
- O DC LED Illumination Available for "P" Rocker
- O Bezel size 'G' style 32.0 x 25.0

Approvals and specifications

- 1550 Series 16(4)A 250Vac T125
- **N** UL CSA 16A 250Vac, (2 posn) 250Vac 1hp, 125Vac (3 posn) 250 Vac 1/2hp, 125Vac 1/4hp. UL 85°C, file E45221, CSA file LR10990.

In house test: 10A 24Vdc-Indicative rating only

1350 Series

%1.8 UL CSA 20A 250Vac 1hp, 125Vac 1/2hp. UL 72Vdc 7A, 36Vdc 14A, UL 85°C, file E45221, CSA file LR10990.

Terminal	Functi	on	Rocker	Body	Finish	Body Colour	Rocker Colour
C	Standard 1550	ON - OFF	A Softline Matt	Panel cut-out Bezel Cut-outs must be punched in the direction of insertion	Matt	B Black	Un-Lit B Black
6.3 x 0.8	1551 HP rating N/A	ON - OFF (momentary ON)		30.0 30.1 32.0			Red
H	1552 HP rating N/A	ON - OFF (momentary OFF)		Matt only	G Gloss	W White	W White
9.1 4.8 × 0.8*	1553 Not W, X or B rocker	ON - OFF	V Curved	28.2 28.3	Applies to both Rocker & Body		Lit A
K	1560 μ	ON - ON	Matt or Gloss Gloss only Lit (not momentary)	22.1/22.2 ** 25.0 ** 1			Amber G
2.0 9.1	1561 μ HP rating N/A	ON - ON (Momentary 1 Side)					Green C Clear
2.8 × 0.8*	1562 μ In house tests only	ON - ON 2 Circuit					R Red
T	1570 µ 125V & 250V 1/2 HP H terminal rated T100 onlyH terminal rated T100 only	ON - OFF - ON	Lit window Matt				
Solder	1571 μ HP rating N/A H terminal rated T100 only	ON - OFF - ON (momentary 1 side)	Lit (not momentary)				
Ø2.1 → 3.2	1572 μ HP rating N/A H terminal rated T100 only	ON - OFF - ON (momentary 2 sides)					
Right angle T Solder (Not DP)	High Inrush 1350 Not W, X or B rocker	ON - OFF					
X ////////////////////////////////////	1353 Not W, X or B rocker	ON - OFF					
PCB 0.8Sq* *Contact sales for details on 1350 series		Lit					



In house test: 20A 24Vdc-Indicative rating only

3mm contact gap except if marked μ .

Splash Resistance



1350 High inrush, positive break switching The 1350 series mechanism ensures contact welds formed at switch-on are positively separated by the plunger tube acting directly on the step in the moving contact.

Dimensions



Panel thickness G, H 0.75 to 2.5mm

Terminal spacing - Contacts 10.2 between centres

* For cut-out details on momentary switches call sales

Insert Colour	Lamp Voltage	Legend	Legend Colour	Options
Blank		Blank	Blank	Finish Matt is standard. Colour
R Red	2 125V Neon 3 250V Neon	602A	B Black	Call sales for custom colours. A full range is available for large orders. Legend printing Select from the examples or call sales for custom
W White	5 12Vdc LED (P Rocker)		W White	legends. Lamp voltage Call sales for details.
	24Vdc LED (P Rocker) 7 12V Filament			
	8 24Vdc Filament			





☐ C1553AH - - -

☐ C1550AH - - -

R13 Round Rocker Switches

10A 250Vac





Key Features

- Miniature round rocker switch
- Ratings up to 10A, 250Vac
- O Single & double Contact
- Illuminated & nonilluminated, neon andLED
- O Choice of actuators
- Matching indicator
- O Panel cut out: 20.2 dia.

Approvals and specifications

- SP 10(4)A 250Vac T85 1E4

%1.6 UL CSA SP 16A 125Vac & 10A 250Vac UL CSA DP 16A 125Vac, 10A 250Vac, 10A 28Vdc UL 85°C, file E67774(S), CSA file LR45128

RoHS compliant

Single Contact has $\boldsymbol{\mu}$ contact gap.

Special products

Are made to order and can be supplied with a range of body and rocker / lens colours, print & lamp voltage.

Dimensions



Snap fixing into 2.0 to 3.0mm panels



Single Contact









Protective cover L188



Snaps on to bodies (not R13 211 or R13 112LP), this reduces maximum acceptable panel thickness to 2.4mm.

Examples







☐ R13 112B NAA

TR13 112A AAA

R13 112A2 ---

R13 /112 / A / B / B / 3 / 2 / 602A / W /L188

Series

Type

Function

Body Colour Rocker Colour Insert Colour

Lamp Voltage Legend

d Legend Colour Legend Colour



Product details







1 2 3 SP ON - OFF µ Lit 230V Cat no. R13 112B NAC









1 2 SP ON - OFF µ Cat no. R13 112A AAB



1 2 3 SP ON - ON μ Cat no. R13 112C AAA













1 2 3 SP ON - OFF - ON μ Cat no. R13 112D AAA









1 2 3 SP ON - OFF µ Lit 230V Cat no. R13 112B NAB



SP ON - OFF μ (Momentary ON) Cat no. R13 208F AAA*















DP ON - OFF Lit 230V Cat no. R13 244B NAA