### Refrigerator Switches



Long recognised as a leader in refrigerator door switches, Bulgin's wide range of types and configurations will suit almost any need. With both double contact and single contact options, our switches are not only ideal for traditional refrigerator and freezer applications but can and have been used in a variety of door applications as well.

- Door switches
- Switch rating from 0.2A, 250V ac up to 5A, 250Vac
- O Splash resistant variants
- Choice of actuators
- Momentary on and momentary off switching



### 0055 Door Switches







C0055RB ---





### **Key Features**

- Ratings up to 0.2A, 250V ac
- O High temperature rating up to 125°C
- Long overtravel
- Choice of terminal orientation

#### **Approvals and specifications**

© 0055 & 0056 0.2(0.2)A 250Vac 25T125 5E4 (50,000 operations)

μ contact gap

#### **Dimensions and Properties**

C0055RB

C0056RB





Terminal	Function	Actuator	Body	Options
<b>C</b> 9.1  6.3x0.8	ON - OFF (momentary OFF) 90° terminals	R	Panel cut - out  019.05 19.2	Finish Gloss finish only Colour White or black Call sales for custom colours.
<b>H</b>	0056 † on - off		Panel thickness 0055 1.0 - 1.6 0056 1.0 - 2.6	
4.8x0.8	(momentary OFF) straight terminals		Flange Ø24.1	

# 3005 Refrigerator Door Switches Splash Resistant





#### **Key Features**

- O Door switches
- Momentary on and momentary off switching
- Splash resistant
- Choice of terminal orientation
- Choice of actuators

#### **Approvals and specifications**

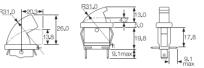
3005 25W 25T85 5E4 (50,000 Operations) 250Vac 3006 65W 25T85 5E4 (50,000 Operations) 250Vac

RIS UL 0.3A 250Vac (Black Versions Only) RIS UL 0.2A 125Vac (Black Versions Only)

μ contact gap

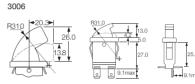
#### **Dimensions and Properties**

3005



B Actuator

R, L & B terminals C Actuator



Panel thickness 1.0 - 2.5mm

B Actuator

R, L & B terminals C Actuator

Terminal	Function	Actuator	Body	Options
<b>C</b> 9.1 6.3x0.8	3005  ON - OFF (momentary OFF) 1mm max travel to OFF position	B 26.0	R L B  Terminal direction (viewed from hinge end)	Finish Gloss finish only  Colour White or black Call sales for custom colours. A full range is available for large orders.
9.1 4.8x0.8	3006  ON - OFF (momentary ON) 3mm min travel to ON position	C 13.0	Panel cut - out Bezel Bezel Profile	

## 3100 Refrigerator Door Switches

Splash resistant





E3102AA - - -

#### **Key Features**

- O Door switches
- Ratings up to 5A, 250V ac
- O Splash resistant
- Changeover, momentary ON and momentary OFF

**Dimensions and Properties** 

For details of actuator travel and switching

Choice of actuators

3101 uses terminals 1,2 3102 uses terminals 1,2 3111 uses terminals 1,2,3

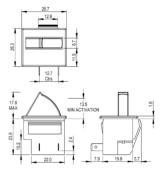
angles call sales.

### Approvals and specifications

% 5A 250Vac 25T85 5E4 (50,000 Operations)

**%** UL CSA 5A 250Vac UL 85°C, file E45221, CSA file LR10990

μ contact gap. Sealed terminals option available.



#### **Terminal Function Body** Colour **Options Actuator** Finish Gloss finish only E W 1<sub>2</sub> 3 1 White Colour White or black Call sales for custom colours. 3101 A full range is available for large orders. B 4.8x0.5 QC В ON - OFF (momentary CLOSED) Black 1.65<u>▼</u> 1.14<u>▼</u> 3102 Optional cut-out for **PW** Polar White orientation ON - OFF (momentary OFF) ON - ON (momentary 1 side)

## 3100 ATEX Refrigerator Door Switches







#### **Key Features**

- ATEX Rated up to 2.5A, 250Vac
- Splash resistant
- Changeover, momentary ON and momentary OFF
- Choice of actuators & colours

#### **Approvals and specifications**

2.5A 250Vac
Compiles with:
EN IEC 60079-0 & 60079-15

EN IEC 60079-0 & 60079-15 Ex II 3 G & Ex nC IIA Gc

Type Examination Certificate no. UL 22 ATEX 2897U

5A 250Vac (Standard location only) 25T85 5E4 (50,000 Operations)

**91.6** UL CSA 5A 250Vac (Standard location only) UL 85°C, file E45221, CSA file LR10990

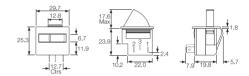
#### **Dimensions and Properties**

3101 uses terminals 1,2 3102 uses terminals 1,2 3111 uses terminals 1,2,3

μ contact gap.

For details of actuator travel and switching angles call sales.

Finish: Gloss finish only



Terminal	Function	Actuator	Body	Colour	Options	Approval
E		Α	A	W	A	EX
7.9	3101	17.6 max	3.68 2.93 1.65 1 1.14 2	White	Standard	ATEX Approved
4.8x0.5 QC	2 ON - OFF	В	Optional/ cut-out for orientation	В		
	(momentary CLOSED)	15.6 max	onernation ▼	Black		
	<b>3102</b>	C		Polar White		
	ON - OFF (momentary OFF)	23.0 max		r dai Wille		
	<b>3111</b>	D		Call sales for custom colours. A full range is	Call sales for plated contacts and sealed terminal options.	
	ON - ON (momentary 1 side)	17.1 max		available for large orders.		

#### Part Code System

E	<b>31XX</b>	/ <b>x</b> /	Α	/ <b>x</b>	/ <b>x</b>	/ <b>x</b>
Terminal	Function	Actuator	Body	Colour	Options	Approval
Е	3101 3102 3111	Type  A B C D	A	W B P	А	EX

# 3140 Refrigerator Door Switches Splash resistant





#### **Key Features**

- O Door switches
- Ratings up to 5A, 250V ac
- O Splash resistant
- Momentary action
- Choice of actuators
- O 2 circuit switch

#### **Approvals and specifications**

% 5A 250Vac 25T85 5E4 (50,000 Operations)

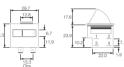
**%1.©** UL CSA 5A 250Vac UL 85°C, file E45221, CSA file LR10990

3141,  $\mu$  contact gap. 3145 and 3146, 3mm contact gap.

Sealed terminals option available.

#### **Dimensions and Properties**

3141 uses terminals 1,2,3,4 3145 uses terminals 3,4 3146 uses terminals 1,2





Terminal	Function	Actuator	Body	Colour	Options
<b>H</b>	3141	17.6 January 17.6 max		<b>W</b> White	Finish Gloss finish only  Colour White or black Call sales for custom colours. A full range is available for large orders.
4.8x0.8	3 4 ON - ON (momentary)	B 15.6 mgx	<b>A</b>	<b>B</b> Black	ago stasto.
2.6 0 8 8.0 2.8x0.8	3145 3 4 ON - OFF (momentary OFF)	23.0 max	3.68 2.93 1.65 1 1.14 Optional cut-out for orientation 22.73	PW Polar White	
Standard format is H terminals in positions 1 & 2 and K terminals in positions 3 & 4 For sealed terminals call sales	3146  1 2  ON - OFF (momentary ON)	17.1 1 1 1 1 1 1 1 1 1 1 1 1 1 1 1 1 1 1			

## 3140 ATEX Refrigerator Door Switches







#### **Key Features**

- ATEX Rated up to 2.5A, 250Vac
- Splash resistant
- Momentary action
- Choice of actuators & colours
- 2 circuit switch

#### **Approvals and specifications**

ATEX Approved for hazardous locations 2.5A 250Vac Compiles with:

Compiles with: EN IEC 60079-0 & 60079-15 Ex II 3 G & Ex nC IIA Gc

Type Examination Certificate no. UL 22 ATEX 2897U

SA 250Vac (Standard location only) 25T85 5E4 (50,000 Operations)

\*\*S UL CSA 5A 250Vac (Standard location only) UL 85°C, file E45221, CSA file LR10990

#### **Dimensions and Properties**

3141 uses terminals 1,2,3,4 3145 uses terminals 3,4 3146 uses terminals 1,2

3141,  $\mu$  contact gap. 3145 and 3146, 3mm contact gap.

Finish: Gloss finish only



Terminal	Function	Actuator	Body	Colour	Options	Approval
Н	1 2	Α	Α	W	A	EX
8.0	3141	17.6 max	3.68 2.93 1.65 1.14	White	Standard	ATEX Approved
4.8x0.8	1 2 • • • • • • • • • • • • • • • • • • •	<b>B</b>	Optional 22.73 cut-out for orientation	В		
	ON - ON (momentary)	15.6 Mary and the second secon		Black		
K	3145	C		P		
3141 Only  2.6	3 4 ON - OFF (momentary OFF)	23.0 max		Polar White		
2.8x0.8	3146	D				
Standard format is H terminals in positions 1 & 2 and K terminals in positions 3 & 4 (HK3141)	ON - OFF (momentary ON)	17.1 17.1 17.1 17.1 18.2 18.2 18.2 18.2 18.2 18.2 18.2 18		Call sales for custom colours. A full range is available for large orders.	Call sales for plated contacts and sealed terminal options.	

#### Part Code System

<b>X</b> /	314X	/ <b>x</b> /	A	/ <b>x</b>	/ <b>x</b>	/ <b>x</b>
Terminal	Function	Actuator Type	Body	Colour	Options	Approval
HK (3141 only) H	3141 3145 3146	A B C D	Α	W B P	А	EX